Boyer Educational Resources

Welcome to this Susan Boyer free download sample resource.

Spelling and Pronunciation for English Language Learners

Vowel sound in the words 'any', 'red', 'bread'

Pages 12, 13 and 71 (answers)

www.boyereducation.com.au

There is no audio file for this book.

We hope you enjoy and benefit from this sample unit.

Our range includes resources for learning Australian English, beginner English, pronunciation and spelling, international English and Australian history.

Other pronunciation resources:

Understanding English Pronunciation Rhyming Stories

Vowel sound in the words 'any', 'red', 'bread'

Check the words 'any', 'red', 'bread' in your dictionary.

What symbol does your dictionary use to represent the underlined sound in the above words? The symbol in the International Phonetic Alphabet for the vowel <u>sound</u> in 'red' is /e/.

Read the following sentence aloud. Underline <u>nine</u> words with the same vowel sound.

Ten guests had many suggestions for better health, wealth and less stress.

Check your answer on page 71.

Look at the different ways of spelling this vowel sound.

Add one word from the sentence above to each of the spelling lists below.

Spelling Lists - Ways of spelling the short vowel sound /e/ in the word 'red'

e	ue	ea	a
r <u>e</u> d	<u>gue</u> ss	r <u>ea</u> dy	<u>a</u> ny

Less usual spellings for this sound: friend, bury, leopard, said.

Spelling Practice

Complete the following crossword.

All the words contain the same vowel sound but are written with the letters: e, ea, a, ai or ue.

Across Clues

1) the first meal of the day 11) the day before today

3) to think about something that happened before 13) the person who gives a message

5) the air that comes out of your mouth 15) to be prepared for something

7) the part of your body above your neck 17) past verb of 'send'

9) the boundary line which is furthest from the middle 19) to be strong and well

Down Clues

2) the temperature and conditions outside

4) the place where people sleep

6) not ever

8) we make sandwiches with this

10) birds are covered with these

12) two tens


14) very, very good

16) the past verb of 'say'

18) past verb of 'read'

20) opposite meaning to 'begin'

22) a person who has been invited



Check your answers on page 71

Add any incorrectly written words into your spelling reference list (page 87) - making sure you spell the words correctly for future reference.

Make some rhyming sentences using the words from the previous page and the crossword.

Read your sentences aloud to revise the pronunciation and spelling.

Further Practice

If you are working in a class with other students, you can take turns dictating your sentences for other students to write. This will check your pronunciation and spelling!

Remember!

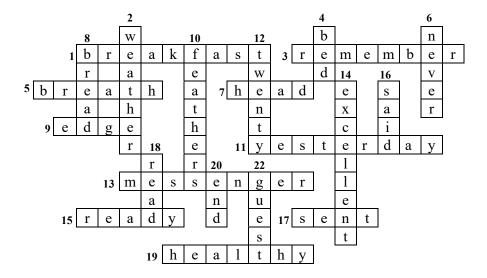
Your dictionary will show which syllable to stress, in words of more than one syllable (see page 5).

Spelling and Pronunciation for English Language Learners

Answers


Vowel sound in the words 'any', 'red', 'bread'


Ten guests had many suggestions for better health, wealth and less stress.




Boyer Educational Resources books and audio


'Understanding Spoken English' - (books with audio CD) international editions









'Understanding Everyday Australian' - series (books with audio CD)




Spelling and Pronunciation for English Language Learners




Understanding English Pronunciation




Word Building Activities for beginners of English




Language Activities & Audio CDs available






English Language Skills Level One








UNIDERSTANDING English Pronunciation

Spiral bound Teacher's Books with photocopiable activities such as surveys, role-cards & vocabulary activities:









All teacher's books are A4 size. Student's books contain language exercises and answers. www.boyereducation.com.au